
## **Drawing the Times: Quarter To**


Draw the time on each clock.







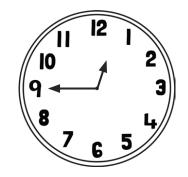


# **Drawing the Times: Quarter To** Answers







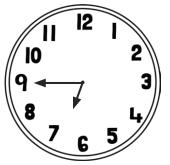


quarter to 9


quarter to 3

quarter to 5


quarter to 1




quarter to 7



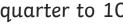
quarter to 8






quarter to 12

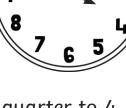
quarter to 10



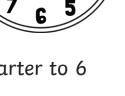


10



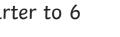



quarter to 4



quarter to 6

10





quarter to 2





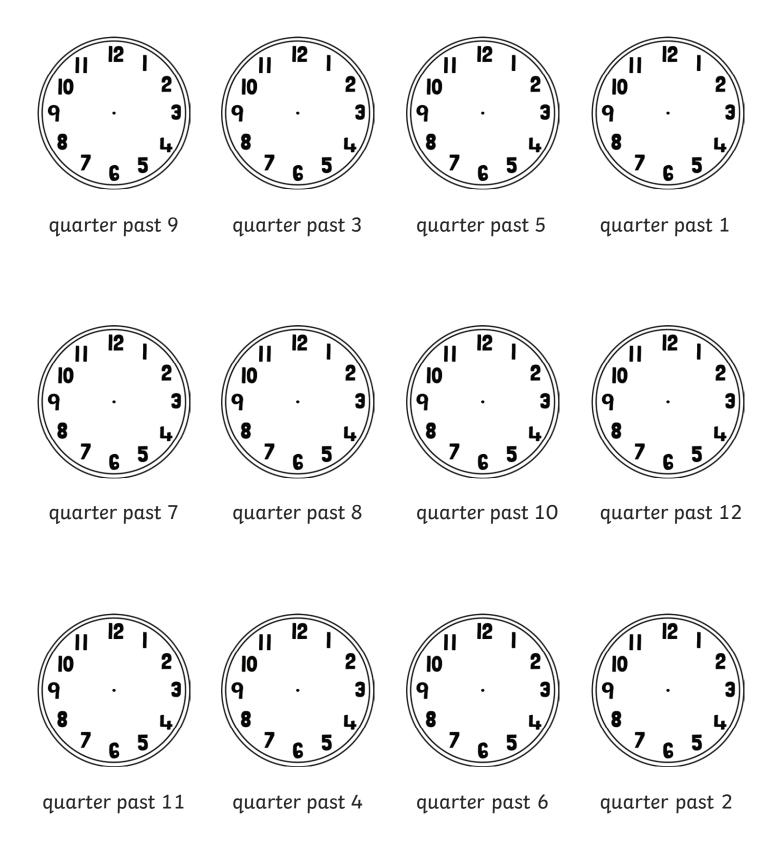




quarter to 11

## **Drawing the Times: Quarter Past**


Draw the time on each clock.





















quarter past 9

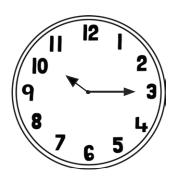
quarter past 3


quarter past 5

quarter past 1



2 11 10 9





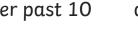
quarter past 12

quarter past 7

quarter past 8


quarter past 10

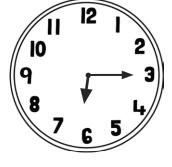


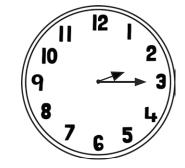












quarter past 2




quarter past 11

quarter past 4


quarter past 6





### **Drawing the Times: Quarter Past and Quarter To**


Draw the time on each clock.






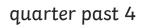


#### Drawing the Times: Quarter Past and Quarter To Answers









quarter past 11

quarter to 6



quarter to 1



